Signet 2507 Mini Flow Rotor Sensor



The Signet 2507 Mini Flow Rotor Sensor contains a free-running rotor that is driven by the fluid flow. Within the given measurement range, the rotational speed of the rotor is proportional to the fluid flow rate.

Magnets built into the rotor trigger an electronic switch in the top of the sensor creating a square-wave output. Both opaque and transparent fluids can be measured with kinematic viscosities between 0.2 to 20.0 centistokes.

Features

- Operating range 400 to 12,000 ml/m (0.1 to 3.2 U.S. gpm)
- Detachable signal connector for easy servicing
- Simple installation with a G 1/4 in. (1/4 in. NPT) threaded connection
- Standard 7.6 m (25 ft) cable
- PVDF construction
- Compact assembly



Applications

- Fluid Dispensing
- Laboratory and Clinical Wet Benches
- Chemical Dosing
- Batch Processes

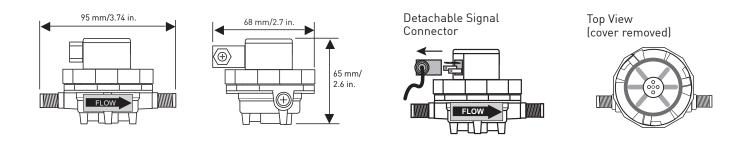
Specifications

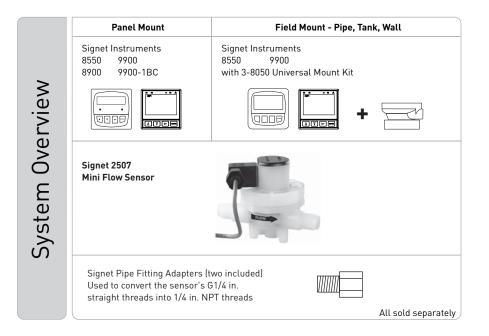
General					
Operating Range	-2V sensor	400 to 2800 mL/m	(0.105 to 0.740 U.S. gpm)		
	-3V sensor	700 to 4200 mL/m	(0.185 to 1.123 U.S. gpm)		
	-4V sensor	1300 to 6000 mL/m	(0.343 to 1.585 U.S. gpm)		
	-6V sensor	3200 to 12000 mL/m	(0.845 to 3.170 U.S. gpm)		
Accuracy	±2% of reading				
Repeatability	±0.25% of full range				
Viscosity range	0.2 to 20.0 centistokes				
Connections	G 1/4 in. ports, ¼ in. NPT pipe adapters (2 included)				
Wetted Materials					
Housing	PVDF				
Flow insert	PTFE				
Quad ring seal	FPM				
Rotor	PVDF				
Pipe thread adapters	PVDF				
Electrical					
Power	5 to 24 VDC ±10%, regulated, 10 mA max.				
Output Type	Open-collector, sinking, 10 mA max.				
Cable Length	7.6 m (25 ft), can be extended up to 300 m (1000 ft)				
Cable Type	2-conductor shielded twisted-pair, 22 AWG				
Max. Temperature/Pro	essure Rating				
	5.5 bar @ -18 °C	80 psi @ 0 °F			
	5.5 bar @ 24 °C	80 psi @ 75 °F			
	3 bar @ 120 °C	45 psi @ 248 °F			
Shipping Weight					
	0.115 kg	0.25 lb			
Standards and Approv	vals				
	CE, FCC				
	RoHS compliant, China RoHS				
	Manufactured under ISO 9001 for Quality and ISO 14001 for Environmental Management and				

OHSAS 18001 for Occupational Health and Safety

See Temperature and Pressure graphs for more information.

Dimensions





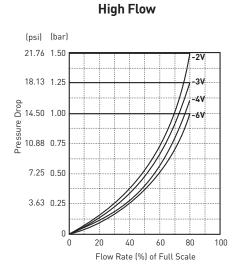
Application Tips

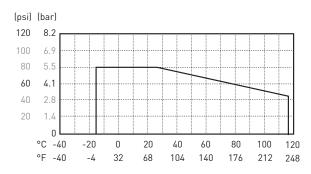
- Use the threaded ports on bottom of sensor to secure the sensor to any flat surface.
- The range of any sensor can be changed by replacing the flow insert.
- Suitable only for clean fluids without particles.

Operating Temperature/Pressure Graphs

Note:

The pressure/temperature graphs are specifically for the Signet sensor. During system design the specifications of all components must be considered. In the case of a metal piping system, a plastic sensor will reduce the system specification. When using a PVDF sensor in a PVC piping system, the fitting will reduce the system specification.





Please refer to Wiring, Installation, and Accessories sections for more information.

Ordering Information

	Mfr. Part No.	Code	Insert Option	
	Mini Flow low flow sensor with free-running rotor			
	3-2507.100-2V	198 801 732	With 2 mm insert; for 0.15 to 0.740 gpm (400 to 2800 mL/m)	
	3-2507.100-3V	198 801 733	With 3 mm insert, for 0.185 to 1.123 gpm (700 to 4200 mL/m)	
	3-2507.100-4V	198 801 734	With 4 mm insert, for 0.343 to 1.585 gpm (1300 to 6000 mL/m)	
	3-2507.100-6V	198 801 736	With 6 mm inlet, no insert, for 0.845 to 3.170 gpm (3200 to 12000 mL/m)	

Accessories and Replacement Parts

Mfr. Part No.	Code	Description
3-2507.080-2	198 801 550	Rotor, 2507
3-2507.080-3	198 801 547	Quad ring, 2507
3-2507.080-5	198 801 508	DIN connector, 2507
3-2507.081-2	198 801 502	2 mm insert
3-2507.081-3	198 801 503	3 mm insert
3-2507.081-4	198 801 558	4 mm insert
5523-0222	159 000 392	Cable (per foot), 2 cond. w/shield, 22 AWG